BETA AIR MONITORS

SabreBPM² Beta Particulate Monitor

Highlights

- Beta particulate in air detection
- Real-time alpha peak-shapefitting for determining beta background compensation for radon-significantly reducing false alarms and increasing sensitivity
- Performs both fast-responding (Acute) and high-sensitivity (Chronic) measurements
- Local Acute and Chronic dose, concentration, and flow logging as well as optional alpha spectrum logging
- Alpha monitoring of up to two
 isotopes of interest
- Wireless 802.11g RadNet Output Option for remote monitoring
- Compatable with Mirion WRM & GEDDS
- MDC is less than 2x10⁻⁹ μCi/cc for Cs-137 using a 30 minute chronic analysis time in a 10 μR/h gamma background
- Can be plumbed to house vacuum or external pump for higher flow rates and greater sensitivity
- Complete instrument including internal pump weighs 8.3 lbs.
- 8-Hour battery life
- American or SI units

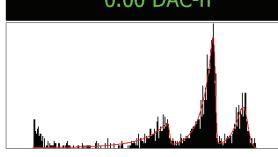
Descriptio

The Bladewerx SabreBPM² **Beta** Particulate Monitor is a lightweight, battery-powered, alpha-beta air monitor that can be used as a portable workplace monitor or CAM for emergency-response assessments. Its design provides workers with an early warning of an airborne release of alpha- or beta-emitting particulates. The SabreBPM² uses the acclaimed Bladewerx peak fitting software for radon-background subtraction, meaning more accurate workplace measurement and alarm indication. A self-contained pump, built-in detector head, alarm light, Sonalert and battery operation allow the ultimate in radiological air monitoring portability. A solid-state, ion-implanted, silicon detector and



reliable 1024-channel multichannel analyzer provides input for an embedded processor board to perform beta detection and alpha spectral analysis for radon background compensation. An internal gamma guard detector provides real time beta channel compensation for changing ambient gamma background levels. An integrated 7-LPM pump, lithium-ion battery and charging electronics complete the package allowing for battery operation of up to eight hours.

File View Monitor Calibrate Help ROI_1/C: NORMAL 0.00 DAC-h



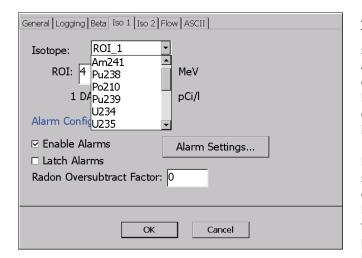
Background Subtraction

bladewerz

State-of-the-art alpha peak shape fitting quantifies the alpha and beta counts from radon and thoron progeny. Alpha peak shape fitting is a technique that uses the profiles of multiple alpha isotope peaks to create a composite curve which best fits the actual alpha spectrum. Because the individual radon peaks are independently determined, the beta background compensation is impervious to radon equilibrium changes and contributes to low probability of false alarms.

www.bladewerx.com

Bladewerx LLC 4529 Arrowhead Ridge Dr. SE Rio Rancho, NM 87124 Ph: +01 505 892 5144 Fax: +01 505 890 8319 sales@bladewerx.com



File View Monitor Calibrate Help

PAEC/C: NORMAL			
	1.4	mWL	
13:54:00 [PAEC] Chronic: 13:55:00 [PAEC] Chronic: 13:55:00 [PAEC] Chronic: 13:57:00 [PAEC] Chronic: 13:59:00 [PAEC] Chronic: 14:00:01 [PAEC] Chronic: 14:00:00 [PAEC] Chronic: 14:02:00 [PAEC] Chronic: 14:03:00 [PAEC] Chronic: 14:04:00 [PAEC] Chronic: 14:05:00 [PAEC] Chronic: 15:05:00 [PAEC] Ch	5.28 mWL MDC: 4.03 mWL MDC: 3.46 mWL MDC: 2.61 mWL MDC: 2.29 mWL MDC: 2.20 mWL MDC: 1.70 mWL MDC: 1.66 mWL MDC: 1.57 mWL MDC: 1.50 mWL MDC: 1.35 mWL MDC: 1.35 mWL MDC:	30.42 Exposure: 22.39 Exposure: 19.18 Exposure: 15.48 Exposure: 14.06 Exposure: 11.10 Exposure: 9.66 Exposure: 8.06 Exposure: 7.54 Exposure: 7.54 Exposure:	0.00 mWL-h MD[0.00 mWL-h MDE 0.00 mWL-h MDE
	1.55 male Pibe.	6.51 Exposure:	

General Logging Beta Iso 1 Iso 2 Flow ASCII				
Serial No:	329			
Window Settings	Acute: Chronic: 120 Seconds 240 Minutes			
Calibration Expiration Settings				
Calibration expires: 5/25/2022				
Calibrations are valid for 365 days, \Box End of Month				
but not more than 8800 runtime hours.				
ОК	Cancel			

Alpha Monitoring

The SabreBPM² can monitor up to two alpha isotopes of interest simultaneously with beta monitoring. The Bladewerx peak-shape-fitting algorithm differentiates the trans uranic counts from radon background, giving accurate reading of alpha particulate concentration and dose. Both isotopes-of-interest(IOI) can be changed through a simple dropdown menu in the instrument options, allowing the unit to be used in a great variety of situations.

If the exact mix of isotopes being monitored is unknown, or the dose of a specified energy range is needed, up to two regions of interest may be configured by setting one or both of the lsotopes of Interest to a Region-of-Interest (ROI). This will calculate the dose and concentration from a user-set energy range while using the peak shape fitting of radon progeny to exclude radon progeny counts from the region of interest. Energy regions can be set from 0.0 to 5.8 MeV while still allowing accurate peak shape fitting on the radon progeny portion of the spectrum for background subtraction purposes.

A "Beta-Only" option is available for work areas that do not require monitoring of transuranic alpha particulates but still need accurate radon subtraction

Working Level Monitoring

The SabreBPM² may be set in 'Radon Mode' by setting the primary isotope-of-interest to PAEC (Potential-Alpha-Energy-Concentration). In this mode, the instrument will monitor the PAEC of airborne radon progeny and/or thoron progeny. The display units can be configured for either American units of milli-Working Levels (mWL) and mWL-h, or SI units of μ J/m³ and μ J-h/m³. Because the individual progeny concentrations are known, the effective (dis)equilibrium ratio of radon progeny can be determined and displayed. This feature can provide useful insights into the 'age' of the air sampled. A secondary Isotope of interest may still be monitored while in Radon Mode.

Guard Detector

An internal guard detector provides real time beta compensation for changing gamma background levels. An adjustable gamma subtraction factor allows for correction of slight differences in beta and guard count rate in a fixed gamma field to produce proper energy response. If real time compensation of gamma background is not needed, units without internal guard detectors are available. Units without guard detectors use a fixed subtraction factor to correct beta counts for an unchanging gamma background.

User Interface and Controls

An integrated 5.5-inch LCD resistive touch screen with VGA resolution displays detailed information on the instrument status and readings while in operation. The dose and instrument status are prominently displayed in an upper window while the lower window either displays the historical readings and battery status or the current alpha spectrum. The menu bar at the top contains familiar Windows dropdown menus for access to configuration and calibration functions. These functions can be password locked to prevent unauthorized persons from changing detector settings.

The face of the unit has 3 buttons: "Units", "Alarm Ack" (Alarm Acknowledge), and "Channel". The Units button cycles the units displayed in the upper window between DAC-h, pCi, CPS, and DAC or their SI equivalents, the Channel button cycles the upper display between beta, the isotope channels and flow rate, and the Alarm Acknowledge alarm button silences the audible and clears latched alarms. The Alarm

Acknowledge button can be disabled via menu options to prevent unauthorized clearing of latched alarms.

The SabreBPM² uses a Sonalert visual/audio alarm stack. The default unit includes a red alarm light and audible alarm. The audible alarm has an intensity of 94 decibels at 1 meter to ensure any worker in the area will quickly become aware of alarm conditions. Other indicator options are available, including a yellow alert light to indicate when concentration reaches 50% of alarm levels, a white maintenance light to indicate the unit requires maintenance, and a blue fail light to indicate failure conditions. Not all options can be installed on the same unit.

Data Logging

The SabreBPM² creates log files of both the Acute (from 1- to 30-second detail) and Chronic (1-minute detail) readings, along with spectrum log files at a user-defined interval. These log files are saved for later retrieval and review in the internal memory or an SD memory card. The log files use the comma-separated-variable (*.csv) clear text format, recognized by most spreadsheet and database software.

Readings are aggregated over user-set Acute and Chronic Window times to calculate the concentration of isotopes by examining the change in count rate between the last 2 window times. Acute Window times can be set from 5 seconds to 10 minutes, and Chronic Window times can be set from 5 minutes to 10 hours. The Acute Window offers fast detection of high dose releases while the Chronic Window provides accurate measurement of long-term conditions by averaging data from longer measurement periods.



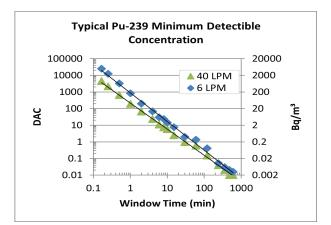
The SabreBPM²'s sensitivity varies primarily as a function of the window time. The longer Chronic Window has improved sensitivities over a shorter Acute Window time. Sensitivity is calculated and recorded in the chronic and acute logs at same frequency as the respective data logs. Sensitivity is reported in Minimum Detectable Concentration (MDC) in DAC and Minimum Detectable Dose (MDD) in DAC-h. SI units are also available.

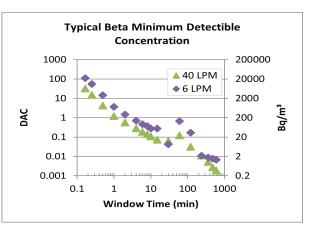
A higher flow rate with the external pump option improves the sensitivity. For Pu-239, using an external 40 LPM pump shows significantly better sensitivity at low window times, also allowing greater response times on acute releases.

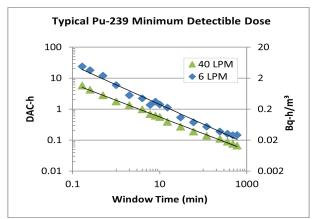
The typical MDC and MDD graphs shown will vary from onsite measurements based on radon background, filter loading, and the exact isotope of interest. The charts to the right were generated with a new filter in a 10 μ R/h gamma background.

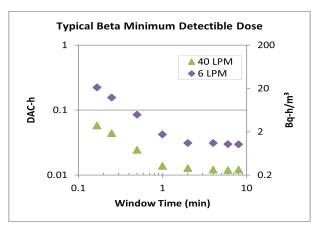
Optional Remote Monitoring

The beta and alpha channels can be remotely monitored when paired with the RadNet or ASCII output options. The SabreBPM² can be configured to output its status, readings, and spectrum over an Ethernet or Wi-Fi connection using RadNet protocol, allowing a laptop or PC running Bladewerx RadNet Client or other RadNet compliant client software to monitor detector status over a network connection. ASCII protocol output is also available using an Ethernet, Wi-Fi, or RS-232 connection. This capability allows for real-time remote supervisory monitoring of up to 50 work areas. Wireless output options allow









© Copyright 2021 Bladewerx LLC. All rights reserved. SabreBZM, SabreAlert, SabreBPM, SabreISC, EpeeCAM, EpeeBZM, cHFM and Specion are trademarks of Bladewerx LLC. Specifications are subject to change. Data Sheet Revision: March 2021

multiple SabreBPM²s report to a wireless access point up to 300 feet away. The ASCII protocol is supported by the Mirion WRM moderns and by sew technologies GEDDS, as well as others.

Optional Remote Host Protocol

The Bladewerx CAM Remote Host Protocol (CRHP) is a command-based ASCII protocol that allows a remote user to edit parameters remotely over a TCP/IP or serial RS-232 link, either through a direct connection, WiFi, or a dial-up modem, in addition to accessing the SabreBPM²'s log data and spectrums. The remote user can change instrument settings such as Isotopes of Interest, acute and chronic window times, frequency of spectrum logs, and alarm settings without requiring physical access to the unit. The unit will also dial-out to push alarms to the remote user to ensure alarm status is communicated quickly. This option employs password security login to prevent unauthorized modification of detector settings.

Optional External Pump

The SabreBPM can be ordered with a 3/8" hose barb to allow connection of an external pump of up to 90 LPM to increase the volume of sampled air. An external pump is not included with this option, but a 60 LPM external diaphragm pump is available from Bladewerx. Mounting provisions are not included with the Bladewerx external pump. The external pump option and the internal 7 LPM pump are mutually exclusive configurations.

Optional In-Line Head

The In-Line Head option for allows remote sampling of an airstream up to 15 ft from the unit itself by plumbing the detector head to an in-house system or remote sampling apparatus. The In-Line Head has a 1" NPT male pipe fitting for plumbing into stacks or ventilation systems. The In-Line Head option requires an external pump.



Iodine-131 Monitoring

The SabreBPM² can effectively monitor for I-131 when using carbon-impregnated filters as the collection medium. In most cases, a second SabreBPM² in the upstream air-sampling path monitors for any particulate isotopes and removes particulates that would interfere with I-131 detection. External pumps and in-line heads are required for a dual-CAM configuration. The lodine CAM may be set up with a carbon-impregnated filter only, or with a Speclon[™] filter on top of the carbon-impregnated filter to ensure accurate I-131 monitoring in high radon areas. If the dual-CAM configuration is not used, the Specion required on top of the carbon-impregnated filter is heavily recommended to limit other particulates from interfering with I-131 monitoring.

Specifications

Sampling Head and Flow

- Detector: Solid-state ion-implanted silicon (450 mm² active area, 300 µm depletion)
- Pump: diaphragm-type, 7.0 LPM max flow rate
- Filter: 37 mm Speclon[™] 1.5 µm PTFE membrane or compatible 37mm PTFE ¬filter (25 mm collection area)

Data Analysis

- Single beta channel with upper/lower discriminator setting
- Alpha MCA: 1024-channel ADC binned to 256 channel alpha spectrum
- Radon plus fixed background subtraction
- Acute Window and Chronic Window sensitivities
- Processor: Windows CE-based
- Max Count Rate: 600,000 cpm (beta + alpha)
- Source Response Check diagnostic
- Calibration: Electro-plated stainless-steel sources required for efficiency calibration, 32mm diameter with 25mm active area
- Alpha Energy Range: 1.0 9.0 MeV
- Beta Efficiency: 7-18% energy-dependent Physical
- Battery powered: 8.4 V Li-lon, 6.6Ah
- 8-hour run-time, 4-hour charge time
- Weight 8.3 lbs (3.8 kg)
- Dimensions: $10'' \times 12'' \times 5'' (W \times H \times D)$
- Temperature: 0 to 122 °F (-20 to 50°C)

Base Model

BIN-SABR-BPM2

SabreBPM², Alpha/Beta CAM with Radon and gamma background subtraction

Options

BIN-BPM2-OPT1 BIN-BPM2-OPT4 BIN-BPM2-OPT11 BIN-BPM2-OPT12 BIN-BPM2-OPT13 BIN-BPM2-OPT21 BIN-BPM2-OPT22

RadNet Output via WiFi External Pump Configuration BIN-BPM2-OPT5DEL Beta Measurement Only In-Line Head (remote sampler) ASCII Output via RS-232 ASCII Output via Wi-Fi RadNet Output via Ethernet ASCII Output via Ethernet

Accessories

BSP-FILT-15B037 BAC-RNCL-1 user BAC-RNCL-5 BPT-WAPG-1 BPT-FLOWCAL-2

BSP-CAL-HOLD

BPT-LION-6600 BSP-PUMP-7L BSP-SMCA-A1 **BSP-ANNUN-A1** BSP-BETA-A1 BSP-PAMP-B1 BPT-TDX-A1 BPT-DETC-SD450-3 BPT-ACADP-1222

1.5 µm pore Specion ¬filters RadNet Client software, single

RadNet Client software, five users 802.11b/g wireless access point Flow Calibration Kit Calibration Source Holder 32mm

Spare Parts

6600 mA-h Li-lon battery 7.0 LPM pump SabreMCA board Annunciator board Beta counting board Preamp board Configured processor board Detector, 450 mm² AC adapter/charger (U.S.)